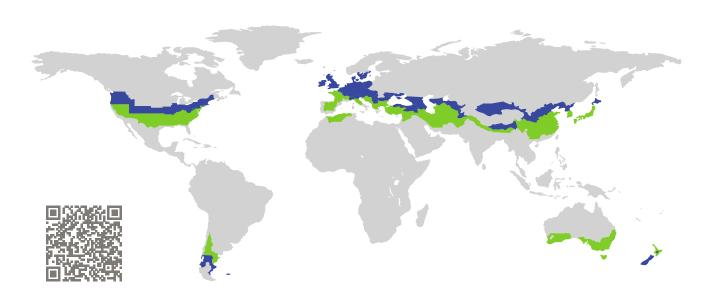
# CERTIFICATE

**Certified Passive House Component** 

Component-ID 0157cw03 valid until 31st December 2017

Passive House Institute
Dr. Wolfgang Feist
64283 Darmstadt
Germany



Category: Curtain Wall Manufacturer: Jansen AG,

Switzerland

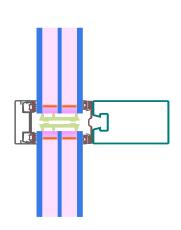
Product name: VISS HI

## This certificate was awarded based on the following criteria for the cool, temperate climate zone

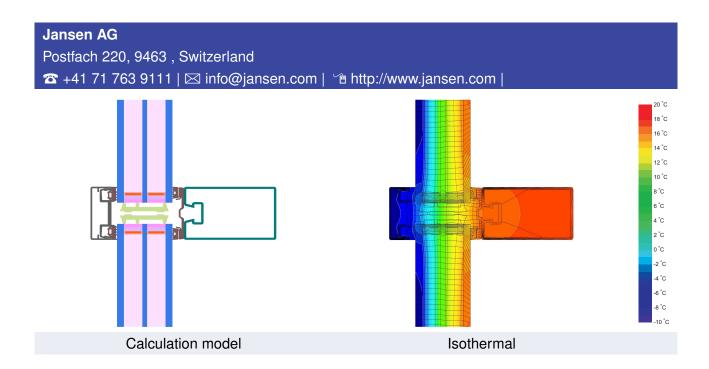
 $Comfort \hspace{0.5cm} \textit{U}_{\textit{CW}} = 0.80 \hspace{0.5cm} \leq \hspace{0.5cm} 0.80 \hspace{0.5cm} W/(m^2 \hspace{0.5cm} K)$ 

 $U_{CW, \text{installed}} \leq 0.85 \, \text{W/(m}^2 \, \text{K)}$ with  $U_g = 0.70 \, \text{W/(m}^2 \, \text{K)}$ 

Hygiene  $f_{Rsi=0.25}$   $\geq$  0.70







#### **Description**

Steel construction, Aluminium covering- and pressure-strip. Covering-strip with reduced emissivity  $(\varepsilon=0,1)$  at the inside. PE-foam insulator in the glazing rebate (0,035 W/(mK)). Plastic glass-carier on stainless steel bolts. Thermally insulated screws. Losses by screws and glass carrier were determined by 3d-thermal flux analysis (PHI). Used Pane: 48 mm (6/16/4/16/6), intersection of the Glass: 14 mm. Used spacer: Swisspacer V.

#### **Explanation**

The element U-values were calculated for the test element size of 1.20 m  $\times$  2.50 m with  $U_g$  = 0.70 W/(m<sup>2</sup> K). If a higher quality glazing is used, the element U-values will improve as follows:

Glazing	$U_g =$	0.70	0.69	0.58	0.53	W/(m <sup>2</sup> K)
		$\downarrow$	$\downarrow$	$\downarrow$	$\downarrow$	
Element	$U_{CW}$	0.80	0.79	0.69	0.64	W/(m <sup>2</sup> K)

Transparent building components are classified into efficiency classes depending on the heat losses through the opaque part. The frame U-Values, frame widths, thermal bridges at the glazing edge, and the glazing edge lengths are included in these heat losses. A more detailed report of the calculations performed in the context of certification is available from the manufacturer.

The Passive House Institute has defined international component criteria for seven climate zones. In principle, components which have been certified for climate zones with higher requirements may also be used in climates with less stringent requirements. In a particular climate zone it may make sense to use a component of a higher thermal quality which has been certified for a climate zone with more stringent requirements.

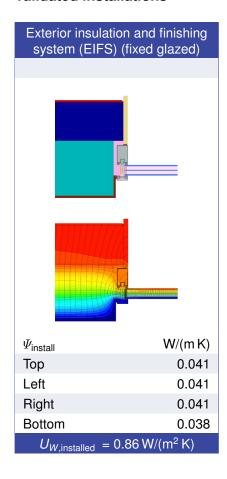
Further information relating to certification can be found on www.passivehouse.com and passipedia.org.

2/4 VISS HI

		Frame width <i>b<sub>f</sub></i> mm	<i>U</i> -value frame <i>U</i> <sub>f</sub> <sup>1</sup> W/(m <sup>2</sup> K)	$\Psi$ -glass edge $\Psi_g$ W/(m K)	Temp. Factor f <sub>Rsi=0.25</sub> [-]
(tof)	T	50	0.92	0.037	0.81
(sf)	-	50	0.81	0.037	0.81
(bof)	1	50	0.92	0.037	0.81
(m)	-	50	0.81	0.037	0.81
(tf)	•	50	0.92	0.037	0.81
	Spa	cer: SWISSPACER V			
	(sf) (bof) (m)	(sf) (bof) (m) (tf)	$\begin{array}{c ccccccccccccccccccccccccccccccccccc$	$\begin{array}{c ccccccccccccccccccccccccccccccccccc$	$\begin{array}{c ccccccccccccccccccccccccccccccccccc$

Thermal glass carrier bridge  $^2 \chi_{GT} = 0.008 \text{ W/K}$ 

### Validated installations



<sup>&</sup>lt;sup>1</sup>Includes  $\Delta U = 0.12 \text{ W/(m}^2 \text{ K)}$ . Determined through 3D - FEM Simulation

<sup>&</sup>lt;sup>2</sup>Determined through 3D - FEM Simulation . Glas support type : Non-Metallic Glass Carrier with Screws

